Panasonic BUSINESS





A Small Box of Big Ideas for Picture-Perfect 4K+





Worldwide Paralympic Partner



ATEAS INSTRUMENTS TROINODOFY



The World's Smallest and Lightest** 3-Chip DLP[™] 4K⁺ Laser Phosphor Projector

Add breathtaking 4K⁺ projection to any venue with the PT-RQ13K, the world's most compact** 3-Chip DLP™ projector. With Quad Pixel Drive rendering pixels invisible in film-like 5120 x 3200 video, and 10,000 lm of consistently bright SOLID SHINE Laser power, performance is nothing short of spectacular. Pair with any lens from Panasonic's 3-Chip DLP™ family (including those in your current inventory) and see how the PT-RQ13K's small size, powered lens shift, and 360 ° multi-axis rotation saves you time and money in permanent or temporary installations. In fact, you can expect up to 20,000 hours*1 of continuous maintenance-free operation at full power-just one of many reasons to choose Panasonic.

** Weight and size claim is accurate as of November 2015 among 10,000 Im-class projectors with 4K or higher resolution.



3-Chip DLP[™] Projector



sed to approximately half of its original level (Dynamic Contrast Mode: 3, Image Mode: Dynamic), Pan onic recommends cleaning or checkup at point of purchase after every 20.000-hour period (a nay be reduced depending on environmental conditions. Replacement of parts other than the light source may be required in a shorter perior



OUAD PIXEL DRIVE: ON



Bright and Vivid Picture Quality

Combining 3-Chip DLP™ imaging with Panasonic's original SOLID SHINE Laser technology, the PT-RQ13K achieves lifelike 4K+ resolution with a high 10,000 lm of brightness. Two powerful solid-state laser light source modules and three independent DLPTM chips for red, green, and blue ensure outstanding brightness, color accuracy, and contrast

More Accurate Color Reproduction

improves white balance accuracy

Ultra-Durable Laser Optical Engine for Continuous 24-hour Operation

Dual-Drive Laser Optical Engine uses two discrete light sources grouping laser diodes into modules. A laser light source redundancy circuit ensures minimal reduction in brightness and color uniformity in the event of laser diode failure, making the PT-RQ13K ideal for applications where maintaining vision is critical. Further, brightness decreases gradually and in a linear rather than exponential fashion (as is common to lamp-based projectors) over its 20.000-hour*1 maintenance-free service life

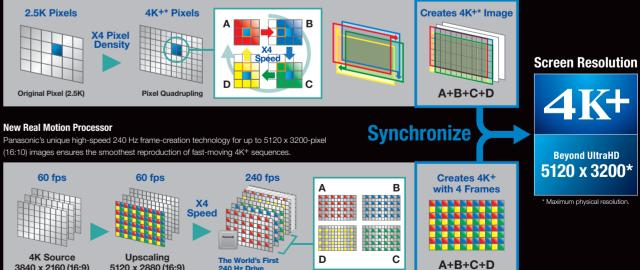
Scintillating Picture Quality in 4K⁺ Resolution

Quad Pixel Drive Goes Beyond 4K

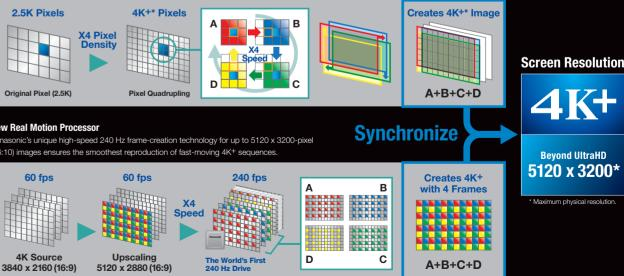
The PT-RQ13K achieves better-than-4K resolution by employing a high-speed 2560 x 1600-pixel (WQXGA) DMD chip that shifts each pixel vertically and horizontally, effectively quadrupling the pixel count. Working together with Real Motion Processor 240 Hz frame-creation technology, Quad Pixel Drive produces stunningly detailed 5120 x 3200-pixel (4K+, 16:10) images that retain natural sharpness and clarity when upscaling from a native Full HD source. As well as producing liquid-smooth and accurate video, the added detail also makes small text clearly legible on images used in presentations and lectures.

Pixel Quadrupling Technology

Shifting pixels vertically and horizontally creates ultra-high-resolution pictures that exceed standard UltraHD.



New Real Motion Processor



SOLID SHINE Laser Technology Meets 3-Chip DLP[™] Projection

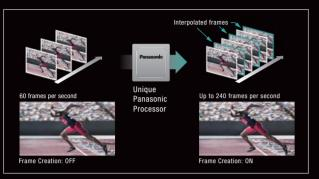
The PT-RQ13K captures a more accurate Rec. 709-compliant color space than comparable laser projectors. A blue laser ensures greater precision while an expanded color gamut





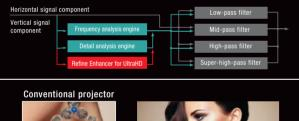
Original Panasonic Technology Reduces Motion Blur

Real Motion Processor uses sophisticated algorithms to create three additional frames for each image, boosting native 60 fps footage to 240 frames per second. The result is incredibly smooth and realistic motion rendering, particularly useful for the broadcast of sporting events and other fast-paced video. Further, images of up to 240 Hz*2 can be displayed with SDI. DVI-D, and HDMI simultaneous inputs*3*4. A refined optical engine enhances focus performance for a lifelike sense of resolution, contrast, and fluidity.



Detail Clarity Processor 5+ Clarifies and Enhances Fine Details

Panasonic's new generation circuit technology analyzes each individual image frame by frame to clarify areas containing fine details and textures. Powerful algorithms extract hidden information from the super high, high, medium, and low frequency video bands, sharpening outlines, correcting contours, and reducing ringing noise to improve the sense of resolution. The PT-RQ13K adds an exclusive Refine Enhancer algorithm designed to clean and enhance the finest details in 4K+ images.





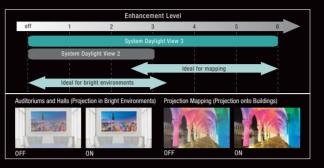


Dynamic Contrast Function for High 20,000:1*5 Contrast

The PT-RQ13K projector directly modulates laser power output to enable high contrast while reducing power consumption. Digitally controlled frame-byframe scene-linking modulation ensures highly precise light output adjustment, and accurate 20.000:1*5 contrast is achieved even when bright and dark scenes suddenly or frequently interchange. There is also almost no drop in contrast after extended use.

System Daylight View 3 Improves Color Perception

This proprietary technology optimizes image quality to improve color perception of images projected onto walls and other exotic surface materials (ideal for mapping applications) as well as in environments with bright ambient light. Combined with high 10,000 lm brightness, the PT-RQ13K delivers clear and comfortable viewing in the most challenging applications.



Waveform Monitor Function

When source device output level fluctuates due to the performance of the device or its cable connections, the original black and white levels of the image cannot be reproduced correctly. The PT-RQ13K displays the waveforms on screen where they can be adjusted either automatically or manually as preferred.

DICOM Simulation Mode*

This imaging mode is similar to the DICOM Part 14 medical imaging standard. It lends a film-like resolution to X-ray images, making the PT-RQ13K ideal for medical presentations and training.

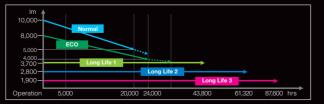


Selectable Operational Modes Maintain Image Quality Longer

• Approx. 20,000 Hours*⁷ of Continuous Operation (Normal Mode) In Normal Mode with a maximum 10.000 lm brightness. PT-RQ13K can operate continuously for approximately 20,000 hours*7. In Eco Mode at 8,000 Im, this is extended to approximately 24,000 hours*7 of continuous operation. These modes are ideal for education or signage applications.

• Up to 10 Years*® Operation with Constant Brightness Modes

In environments where very high brightness is not necessary, such as surveillance, control, and simulation rooms, constant operation modes extend light source replacement to up to 87,600 hours*⁶ in Long Life 3 Modeabout 10 years of 24/7 projection-with consistent brightness and color.



• User Operating Mode

In addition to preset operating modes, the PT-RQ13K can be customized to achieve your preferred balance of brightness or extended life. Brightness can be set from 1,900 to 10,000 lm or the lifetime set to a maximum of 10 years.

*2 Refresh rate varies depending on vertical scanning frequency. Note that 240 Hz frame rate is downsampled back to 60 Hz when projecting at 4K+ resolution. *3 HDMI and DV-D terminals available only on optional SLOT NX boards. Two boards of the same kind are required when displaying images at 240 Hz frame intervent of dusting intervent of the same kind are intervent with simultaneous intervent intervent with simultaneous intervent intervent of the same kind are intervent with simultaneous intervent. *4 Geometric Adjustment and Upgrade K1 functions are not supported with simultaneous video signal input. *5 With Dynamic Contrast Mode set 0. *6 This product is not a medical instrument. Obour of the same kind are intervent and upgrade K1 functions are not supported with simultaneous video signal input. *5 With Dynamic Contrast Mode set 0. *6 This product is not a medical instrument. Obour of the same kind are intervent and upgrade K1 functions are not supported with simultaneous video signal input. *5 With Dynamic Contrast Mode set 0. *6 This product is not a medical instrument. Obour of the same kind are intervent and upgrade K1 functions are not supported with simultaneous video signal input. *5 With Dynamic Contrast Mode set 0. *6 This product is not a medical instrument. Obour of the same kind are intervent and upgrade K1 functions are after very 0.000-hour period (approximately). Light source lifetime may be reduced depending on environmental conditions. Replacement of parts other than the light source may be required in a shorter period. *8 With Operating Mode set to Long Life 3, in which mode brightness is lowered to 1,900 lm. 24 hours/day x 365 days/year x 10 years = 87,600 hours. Replacement of parts other than the light source may be required in a shorter period.

Efficient Cooling System Assures Reliable Operation

The PT-RQ13K employs a newly developed direct liquid cooling system for the laser light source that features a redesigned air intake and a solid aluminum heat sink to suppress temperature rises. This allows stable operation in ambient temperatures of up to 45 °C (113 °F)*9 while reducing operating noise to just 46 dB.



Flexibility and Functionality for Professional Users

Flexible Setup and Smooth Operation

Unlike conventional lamp-based projectors, the PT-RQ13K's SOLID SHINE Laser system allows free 360-degree installation through any axis. Together with extra-wide-range powered lens shift and a big range of optional lenses shared by Panasonic's 3-Chip DLP™ projector family, the PT-RQ13K can be mounted in any way desired without picture distortion.



DIGITAL

LINK_

Single-Cable 4K DIGITAL LINK Connection


Based on HDBaseT[™] technology, DIGITAL LINK supports transmission of 4K video signals and control commands through a single cable for distances of up to 50 m (164 ft)*13. An optional ET-YFB200G DIGITAL LINK

Switcher or ET-YFB100G Digital Interface Box further simplifies installation in large venues while reducing cost and improving reliability.

Note: ET-YFB100G/ET-YFB200G is not compatible with 4K signals. Transmission of 1080/60p signals (1920 x 1080 pixels, dot clock frequency 148.5 MHz) for up to 150 m (492 ft) is available in Long Reach Mode with the optional FT-YFB200G DIGITAL LINK Switcher (requires CAT 5e cable or above). Transmission distance is up to 100 m (328 ft) in other cases

Geometric Adjustment for Specially Shaped Screens**

This function adjusts the image for projection onto spherical, cylindrical, and other specially shaped surfaces. Adjustments can be easily made using only the remote control, with no external equipment needed. New 4-Corner Adjustment and Keep Aspect Off functions also simplify fine adjustment.



*9 When operational mode is set to Normal, operating temperature is from 0 °C (32 °F) to 45 °C (113 °F), and operating temperature is from 0 °C (32 °F) to 40 °C (104 °F) when used in locations from 1.400 m to 4.200 m (4.593 ft to 13.780 ft) above sea level. When operational mode is set to Eco or Long Life 1/2/3, operating temperature is from 0 °C (32 °F) to 40 °C (104 °F). When used with Smoke Cut Filter, operating temperature is from 0 °C (32 °F) to 40 °C (104 °F). When used in locations over 2.700 m (8.858 ft) with operational mode set to Eco or Long Life 1/2/3. When used with Smoke Cut Filter, the projector cannot be used in locations over 2.700 m (8.858 ft) with operational mode set to Eco or Long Life 1/2/3. When used with Smoke Cut Filter, the projector cannot be used in locations over 2.700 m (8.858 ft) with operational mode set to Eco or Long Life 1/2/3. When used with Smoke Cut Filter, the projector cannot be used in locations over 1.400 m (4.593 ft). Light source brightness may decrease depending on operating temperature. When projector is operating temperature is the operating temperature as by the American Society of Hearing. Refrigeration, Perioritaria High temperature is a start by the American Society of Hearing. Refrigeration, a contrast of the contrast one contrast of the operating temperature as a contrast of the operating. Refrigeration and excellent effectiveness under conditions with 0.515 m/m of or diracturat meter based on tabs by the American Society of Hearing. Refrigeration, a contrast because the expensional Society of Hearing. Refrigerations and excellent effectiveness to the contrast of the operating instructions when washing environment may affect filter maintenance cycle. "12 Please follow the procedures listed in the operating instructions when washing instructions when washi the filter with water. Replacement is recon nded after filter has been washed and reused twice, or if filter is not sufficiently clean after washing, *13 Audio transmission not supported on PT-RQ13K projectors. When using CAT 5e/6 cable or above, transmission of 4k signals up to 50 m (164 ft) is supported. *14 While the input resolution will not change, maintaining image quality is not possible for images enlarged horizontally and vertically via the digital zoom funct

Dustproof for Ultimate Endurance

The PT-RQ13K has hermetically sealed laser modules, a long-life Eco Filter, and a new air-intake system to extend life and maintain picture quality in dusty locations. SOLID SHINE Laser products exceed rigorous dustproofing requirements for operation in environments containing 0.150 mg of dust per cubic meter*10

Eco Filter Extends Replacement Cycle to 20.000 Hours*11

The Eco Filter includes an electrostatic Micro Cut Filter that collects minute dust particles with an ion effect. It joins with a dust-resistant cabinet to enable long-term use even in punishing conditions. A long maintenance cycle of up to 20,000 hours*11 reduces hassle, while the eco-friendly washable filter*12 can be reused to reduce cost and waste.



Optional Smoke Cut Filter

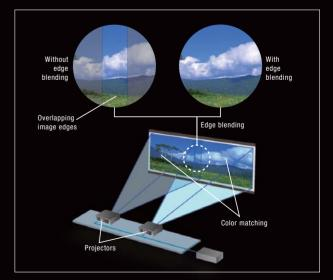
The optional Smoke Cut Filter captures fine dust particles contained in smoke used for special effects

Quick Start and Quick Off

The laser light source does not require any warm-up time, so images appear almost instantly with PT-RQ13K projectors. There's also no cooling time required when turning the power off. Users can turn the projector on and off immediately as many times as necessary.

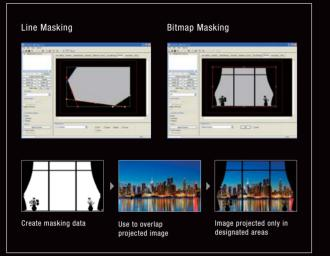
Multi-Screen Support System Seamlessly Connects Multiple Screens

- Edge Blending: The edges of adjacent screens can be blended and their luminance controlled
- Color Matching: This function corrects for slight variations in the color reproduction range of individual projectors. PC software assures easy, accurate control.
- Digital Image Enlarging: PT-RQ13K features a digital zoom function that allows images to be enlarged up to approximately 10 times (horizontally and vertically)*14. Up to 100 units (10 x 10) can be edge-blended at a time to create large multi-screen images.



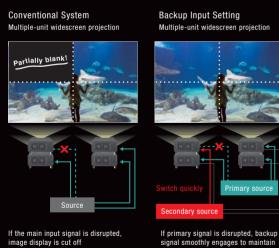
Geometry Manager Pro and Optional Upgrade Kit (ET-UK20 Series)*4

Geometry Manager Pro software enables more flexible and complex adjustment to expand built-in geometric adjustment functionality. The free software package includes functions such as color matching and edge blending for multi-screen projection and easy adjustment of multiple screens over the network. An optional ET-UK20 Upgrade Kit adds creative masking capability using four lines or bitmap data as well as uniformity correction. Further, the PT-RQ13K projector supports optional ET-CUK10 Auto Screen Adjustment Upgrade Kit*15.



Backup Input Setting Assures Reliability and **Optimizes Performance**

In the event of signal disruption, a Backup Input Setting allows the primary signal to be switched to a backup input signal*16. This function ensures high reliability and is ideal for mission-critical control rooms, projection mapping, staging, and other applications where image display should not be interrupted.



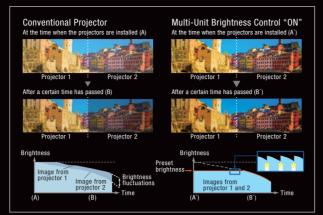


Multi Monitoring & Control Software

This software lets you control and monitor multiple projectors at the same time over wired LAN. If a problem occurs, an alert is sent to the monitoring/ controlling PC.

Multi-Unit Brightness and Color Control

This function automatically corrects brightness and color fluctuations that occur over time in individual projectors in a multi-screen system. Up to eight projectors connected by a hub can be controlled increasing to a maximum of 2,048 projectors with Multi Monitoring & Control Software.



Art-Net DMX Compatible

The PT-RQ13K is compatible with Art-Net DMX protocol for lighting management. Art-Net compatibility allows the projector to be connected to a lighting console with easy control of functions such as shutter on/off, input change, power on/off, etc., together with lighting control.



Extensive Connectivity

The PT-RQ13K features four built-in 3G-SDI inputs and a DIGITAL LINK terminal. The projector also features Panasonic's convenient SLOT NX to accommodate optional terminal boards that offer a range of connections including HDMI, DVI, and SDI*17

Early Warning Software ET-SWA100 Series (Optional)

Early Warning Software monitors the status of projectors and displays connected to an intranet, and informs the operator when an abnormality is detected or predicted, and when there are symptoms of trouble. This minimizes downtime to provide more stable operation.


*15 Available worldwide except in the United States. *16 Combination of primary/secondary input terminals is fixed. Supported combination as standard is SDI 1 (primary) and SDI 2 (secondary) with a variety of combinations available with the addition of optional terminal boards excluding the combination of DV-D and HDMI. The Backup Input Setting is enabled only when the input signal to the primary and secondary terminals is the same. HDMI and DVI-D terminals are available only with optional boards. *17 Projector firmware and board firmware must be updated to Version 2.0 or later (scheduled for February 2016) before using the optional 3G-SDI Terminal Board (TY-TBNO3G). Contact your sales representative for more information.

Shares Common Lenses

The PT-RQ13K shares optional lenses with the Panasonic 3-Chip DLP[™] projector range, including the ET-D75LE90 Ultra-Short-Throw Lens and ET-D75LE8 Zoom Lens for long throw distances, reducing cost of ownership for staging and event companies with extensive projector inventories.

Projection Distance

PT-RQ13K (16:10 aspect i	ratio)				unit: m			
Diagonal	Throw distance (A)								
image size	ET-D75LE6	ET-D75LE10	ET-D75LE20	ET-D75LE30	ET-D75LE40	ET-D75LE8			
initigo oizo	min. max.	min. max.	min. max.	min. max.	min. max.	min. max.			
1.78 [70"]	1.46 1.75	2.05 2.65	2.64 3.85	3.82 7.45	7.37 11.85	11.65 22.20			
	(57.5) (68.9)	(80.7) (104.3)	(103.9) (151.6)	(150.4) (293.3)	(290.2) (466.5)	(458.7) (874.0)			
2.03 [80"]	1.68 2.01	2.35 3.04	3.03 4.41	4.38 8.54	8.45 13.56	13.37 25.42			
	(66.1) (79.1)	(92.5) (119.7)	(119.3) (173.6)	(172.4) (336.2)	(332.7) (533.9)	(526.3) (1000.8)			
2.29 [90"]	1.90 2.27	2.65 3.43	3.42 4.98	4.94 9.63	9.52 15.28	15.09 28.64			
	(74.8) (89.3)	(104.3) (135.0)	(134.6) (196.1)	(194.5) (379.1)	(374.8) (601.6)	(594.1) (1127.6)			
2.54 [100"]	2.11 2.53	2.96 3.83	3.81 5.54	5.51 10.72	10.60 16.99	16.81 31.86			
	(83.1) (99.6)	(116.5) (150.8)	(150.0) (218.1)	(216.9) (422.0)	(417.3) (668.9)	(661.8) (1254.3)			
3.05 [120"]	2.55 3.05	3.57 4.61	4.59 6.67	6.63 12.90	12.75 20.42	20.25 38.31			
	(100.4) (120.1)	(140.6) (181.5)	(180.7) (262.6)	(261.0) (507.9)	(502.0) (803.9)	(797.2) (1508.3)			
3.81 [150"]	3.20 3.83	4.48 5.79	5.76 8.37	8.32 16.17	15.98 25.57	25.41 47.97			
	(126.0) (150.8)	(176.4) (228.0)	(226.8) (329.5)	(327.6) (636.6)	(629.1) (1006.7)	(1000.4)(1888.6)			
5.08 [200"]	4.29 5.13	6.00 7.76	7.71 11.20	11.12 21.62	21.36 34.14	34.01 64.08			
	(168.9) (202.0)	(236.2) (305.5)	(303.5) (440.9)	(437.8) (851.2)	(840.9) (1344.1)	(1339.0)(2522.8)			
6.35 [250"]	5.37 6.43	7.52 9.73	9.65 14.03	13.93 27.07	26.74 42.72	42.61 80.19			
	(211.4) (253.1)	(296.1) (383.1)	(380.0) (552.4)	(548.4) (1065.7)	(1052.8) (1681.9)	(1677.6)(3157.1)			
7.62 [300"]	6.46 7.73	9.05 11.70	11.60 16.86	16.74 32.51	32.12 51.30	51.21 96.31			
	(254.3) (304.3)	(356.3) (460.6)	(456.7) (663.8)	(659.1) (1279.9)	(1264.6)(2019.7)	(2016.1)(3791.7)			
8.89 [350"]	7.54 9.03	10.57 13.66	13.55 19.69	19.55 37.96	37.50 59.87	59.81 112.42			
	(296.9) (355.5)	(416.1) (537.8)	(533.5) (775.2)	(769.7) (1494.5)	(1476.4)(2357.1)	(2354.7)(4426.0)			
10.16 [400"]	8.63 10.33	12.09 15.63	15.50 22.52	22.36 43.41	42.88 68.45	68.40 128.53			
	(339.8) (406.7)	(476.0) (615.3)	(610.2) (886.6)	(880.3) (1709.1)	(1688.2)(2694.9)	(2692.9) (5060.2)			
12.70 [500"]	10.80 12.93	15.13 19.56	19.39 28.18	27.98 54.31	53.63 85.60	85.60 160.75			
	(425.2) (509.1)	(595.7) (770.1)	(763.4) (1109.4)	(1101.6)(2138.2)	(2111.4)(3370.1)	(3370.1)(6328.7)			
15.24 [600"]	12.97 15.53	18.18 23.50	23.29 33.84	33.60 65.21	64.39 102.75	102.80 192.97			
	(510.6) (611.4)	(715.7) (925.2)	(916.9) (1332.3)	(1322.8)(2567.3)	(2535.0)(4045.3)	(4047.2)(7597.2)			
25.40 [1000"]	21.66 25.94	30.35 39.24	38.86 56.48	56.08 108.79	107.43 171.36	171.59 -			
	(852.8) (1021.3)	(1194.9)(1544.9)	(1529.9) (2223.6)	(2207.9) (4283.1)	(4229.5)(6746.5)	(6755.5) -			



Optional Accessories ET-D75LE10 ET-D75LE20 ET-D75LE6 ET-D75LE30 Zoom Lens Zoom Lens Zoom Lens Zoom Lens ET-D75LE40 ET-D75LE8 ET-D75LE50 ET-D75LE90 700m Lens 700m Lens Fixed-Focus Lens Fixed-Focus Lens ET-PFD510 ET-EMF330 ET-SFR330 nt Filter Unit Smoke Cut Filte Frame 0

Projector firmware and board firmware must be updated to Version 2.0 or later (scheduled February 2016) before using the optional 3G-SDI Terminal Board (TY-TBN03G). Contact your sales representative for more information. ** Use ET-PKD520H Ceiling Mount Bracket (for high ceiling) and ET-PKD520S Ceiling Mount Bracket (for low ceiling) in combination with ET-PKD520B Projector Mount Bracket. *** ET-PKD520B Projector Mount Bracket can ontionally be used with an existing ET-PKD510H/PKD510S projector mount bracket

2.0	2.6	3.	.0 4.	.0 4.95	.0 6	.0 7.0	7.3 7.9	9 14.8
			ET-D75LE	30				ET-D75LE8
		Ì						
	D75LE20					T-D75LE40	2	
	ĺ.						ĺ.	

es)	PT-RQ13K (10.10 aa	вресстан	0)		E00	u	nit: meter	IS (IIICII
	Diagonal image size	ET-D75LE90							(5)
		(A)	(B)	(C)	(D)	min.	(E) max.	min.	(F) max.
	3.05 [120"]	1.01 (39.8)	1.04 (40.9)	0.73 (28.7)	0.01 (0.4)	0.27 (10.6)	0.42 (16.5)	0.59 (23.2)	0.74 (29.1)
	3.81 [150"]	1.26 (49.6)	1.29 (50.8)	0.98 (38.6)	0.26 (10.2)	0.37 (14.6)	0.56 (22.0)	0.69 (27.2)	0.88 (34.6)
	5.08 [200"]	1.68 (66.1)	1.70 (66.9)	1.39 (54.7)	0.67 (26.4)	0.53 (20.9)	0.78 (30.7)	0.86 (33.9)	1.11 (43.7
	6.35 [250"]	2.08 (81.9)	2.11 (83.1)	1.81 (71.3)	1.08 (42.5)	0.70 (27.6)	1.01 (39.7)	1.02 (40.2)	1.34 (52.8
	7.62 [300″]	2.50 (98.4)	2.52 (99.2)	2.22 (87.4)	1.49 (58.7)	0.86 (33.9)	1.24 (48.8)	1.18 (46.5)	1.56 (61.4
	8.89 [350"]	2.91 (114.6)	2.94 (115.7)	2.63 (103.5)	1.91 (75.2)	1.03 (40.6)	1.47 (57.9)	1.35 (53.1)	1.79 (70.5
	10.16 [400"]	3.32 (130.7)	3.35 (131.9)	3.04 (119.7)	2.32 (91.3)	1.19 (46.9)	1.70 (66.9)	1.51 (59.4)	2.02 (79.5
	12.70 [500"]	4.15 (163.4)	4.17 (164.2)	3.87 (152.4)	3.14 (123.6)	1.52 (59.8)	2.15 (84.6)	1.84 (72.4)	2.48 (97.6
	15.24 [600"]	4.97 (195.7)	5.00 (196.9)	4.69 (184.6)	3.97 (156.3)	1.85 (72.8)	2.61 (102.8)	2.17 (85.4)	2.93 (115.4



9.84 (387.4)

6.45

Throw Ratio

1 F90

0 0.39 0.7 1.0 1.2 1.4

(ESO

ET-D75LE90 ET-D75LE50 ET-D75LE

LEG

L E10

Dimensions unit: mm (inches 95.5 484 (19-1/16) 637 (25-3/32) 578 (22-3/4) 725 (28-17/32) 740 (29-1/8 * With the optional FT-D75I F10 lens. **Dimension Definitions** If using lens other than the ET-D75I E90 If using the ET-D75LE90 SCREEN TOP A PROJECTOR SUDEEN SCREEN TOP SCREEN -0 SCREEN BOTTOM SCREEN BOTTOM PROJECTO Α D



Specifications

	PT-RQ13K				
	AC 100-240 V, 50/60 Hz				
nption	1,270 W (0.3 W with Standby Mode set to Eco, 4 W with Standby Mode set to Normal) Normal Mode: 913 W, Eco Mode: 782 W, Long Life 1 Mode: 531–732 W, Long Life 2 Mode: 477–702 W, Long Life 3 Mode: 423–665 W (Operating temperature: 25 °C, Altitude: 700 m, IEC62087: 2008 Broadcast Content, Image Mode: Dynamic, Dynamic Contrast Mode: 3)				
Panel size	22.9 mm (0.9 inches) diagonal (16:10 aspect ratio)				
Display method	DLPTM chip × 3, DLPTM projection system				
Pixels	49,152,000 (12,288,000 x 4) pixels with Quad Pixel Drive set to ON, 12,288,000 (2560 x 1600 x 3) pixels with Quad Pixel Drive set to OFF				
	240 Hz*1				
	Optional (no lens included with this model)				
	Laser diddes laser Class 1 (Class 3R for US models)				
	Light source life*2: 20,000 hours (Normal Mode) / 24,000 hours (Eco Mode). At this time the brightness will have decreased to approximately half of its original level.				
liagonal)	1.78–25.4 m (70–1,000 in) with 16:10 aspect ratio 3.05–15.24 m (120–600 in) with the ET-D75LE90, 16:10 aspect ratio				
	10,000 lm				
ner uniformity* ²	90 %				
	20,000:1 (Full On/Full Off, Dynamic Contrast Mode: 3)				
	5120 x 3200 pixels (Quad Pixel Drive: ON, RGB signal input)				
	SD-SDI: SMPTE ST 259 compliant, [YCeCr. 4:2:2 10-bit] 480i, 576i				
	Single link HD-SDI: SMPTE ST 292 compliant, [YPBPR 4:2: 2 10-bit] 720/60p, 720/50p, 1035/60i, 1080/60i, 1080/50i, 1080/25p, 1080/25sF, 1080/24p, 1080/24sF, 1080/30p,				
	Single link 3G-SDI: SMPTE ST 424 compliant, [YPBPR 4:2:2 10-bit] 1080/60p, 1080/50p, 2048 x 1080/48p, 2048 x 1080/50p, 2048 x 1080/60p, [RGB 4:4:4 12-bit/10-bit, YPBPR 4:4:4 12-bit/10-bit] 1080/60i, 1080/50i, 1080/25p, 1080/25p, 1080/24p, 1080/24p, 1080/20sF, [RGB 4:4:4 12-bit/10-bit, YPBPR 4:4:4 12-bit/10-bit, YYZ' 4:4:4 12-bit/3] 2048 x 1080/24p, 2048 x 1080/24sF, 2048 x 1080/25p, 2048 x 1080/25sF, 2048 x 1080/30p, 2048 x 1080/30sF				
	Dual link HD-SDI: SMPTE ST 372 compliant, [YPaPa 4:2:2 10-bit] 1080/50p, 1080/60p, [RGB 4:4:4 12-bit/10-bit, YPaPa 4:4:4 12-bit/10-bit] 1080/60i, 1080/26i, 1080/24p, 1080/25p, 1080/25p, 1080/30p, 1080/30sF, 2048 x 1080/24p, 2048 x 1080/24sF, 2048 x 1080/25p, 2048 x 1080/30p, 2048 x 1080/30p, 2048 x 1080/30sF, [X'Y'Z' 4:4:4 12-bit* 2048 x 1080/24p, 2048 x 1080/24p, 2048 x 1080/25sF, 2048 x 1080/30p, 2048 x 1080/30sF, [X'Y'Z' 4:4:4 12-bit* 2048 x 1080/24p, 2048 x 1080/24p, 2048 x 1080/25sF, 2048 x 1080/30sF, [X'Y'Z' 4:4:4 12-bit* 2048 x 1080/24p, 2048 x 1080/24p, 2048 x 1080/25sF, 2048 x 1080/30sF, [X'Y'Z' 4:4:4 12-bit* 2048 x 1080/24p, 2048 x 1080/25sF, 2048 x 1080/30sF, [X'Y'Z' 4:4:4 12-bit* 2048 x 1080/24p, 2048 x 1080/24p, 2048 x 1080/25sF, 2048 x 1080/30sF, [X'Y'Z' 4:4:4 12-bit* 2048 x 1080/24p, 2048 x 1080/24sF, 2048 x 1080/30sF, [X'Y'Z' 4:4:4 12-bit* 2048 x 1080/24sF, 2048 x 1080/24sF, 2048 x 1080/30sF, [X'Y'Z' 4:4:4 12-bit* 2048 x 1080/24sF, 2048 x 1080/24sF, 2048 x 1080/30sF, [X'Y'Z' 4:4:4 12-bit* 2048 x 1080/24sF, 2048 x 1080/24sF, 2048 x 1080/30sF, [X'Y'Z' 4:4:4 12-bit* 2048 x 1080/24sF, 2048 x 1080/24sF, 2048 x 1080/24sF, 2048 x 1080/30sF, [X'Y'Z' 4:4:4 12-bit* 2048 x 1080/24sF, 2048 x 1080/24sF, 2048 x 1080/30sF, [X'Y'Z' 4:4:4 12-bit* 2048 x 1080/24sF, 2048 x 1080/30sF, [X'Y'Z' 4:4:4 12-bit* 20				
	Dual link 3G-SDI: SMPTE ST 425 compliant, [YPePR 4:4:4 12-bit/10-bit] 1080/50p, 1080/60p, 2048 x 1080/48p, 2048 x 1080/50p, 2048 x 1080/60p, [RGB 4:4:4 12-bit/10-bit] 1080/50p, 1080/60p, 2048 x 1080/48p, 2048 x 1080/50p, 2048 x 1080/60p, [YPePR 4:2:2 10-bit] 3840 x 2160/24p, 3840 x 2160/25p, 3840 x 2160/30p, 4096 x 2160/24p, 4096 x 2160/25p, 4096 x 2160/30p				
	Quad link HD-SDI: [YP&PR 4:2:2 10-bit] 3840 x 2160/24sF, 3840 x 2160/24p, 3840 x 2160/25sF, 3840 x 2160/25p, 3840 x 2160/30sF, 3840 x 2160/30p, 4096 x 2160/24sF, 3840 x 2160/24sF, 4096 x 2160/24sF, 4086 x 2160/				
	Quad link 3G-SDI: SMPTE ST 425 compliant, [YPBPR 4:2:2 10-bit] 3840 x 2160/60p, 3840 x 2160/50p, 4096 x 2160/60p, 4096 x 2160/50p, (YPBPR 4:2:2 12-bit, YPBPR 4:4:4 10/12-bit] 3840 x 2160/245F, 3840 x 2160/245F, 3840 x 2160/25F, 3840 x 2160/30sF, 3840 x 2160/30p, 4096 x 2160/24sF, 4086 x 2160/25F, 4086 x 2160/25F, 408				
	SDI 1/SDI 2 simultaneous input (x 2 speed)*4: 1080/60p, 1080/50p (1st frame: SDI 1, 2nd frame: SDI 2)				
	SDI 1/SDI 2/SDI 3/SDI 4 simultaneous input (x 4 speed)*4: 1080/60p, 1080/50p (1st frame: SDI 1, 2nd frame: SDI 2, 3rd frame: SDI 3, 4th frame: SDI 4)				
	DIGITAL LINK: Video signal resolution: 480i*5/576i*5-4096 x 2160, still image signal resolution: 640 x 400-2560 x 1600 (non-interlace), dot clock: 25 MHz-297 MHz				
Vertical (from center of screen)	±59 % (±56 % with ET-D75LE6, +74 % - +84 % with ET-D75LE90) (powered)				
Horizontal (from center of screen)	±29 % (±19 % with ET-D75LE6, -12 % - +16 % with ET-D75LE90) (powered)				
ection range	Vertical: ±40 ° (± 22 ° with ET-D75LE50, ±28 ° with ET-D75LE6, +5 ° with ET-D75LE90), horizontal: ±15 ° (0 ° with ET-D75LE90)				
ection range with optional	Vertical: ±45 ° (±40 ° with ET-D75LE6/, ±22 ° with ET-D75LE50, ±28 ° with ET-D75LE6, +5 ° with ET-D75LE90, horizontal: ±15 ° with ET-D75LE6/10/50, ±20 ° with ET-D75LE20 ±25 ° with ET-D75LE30, ±30 ° with ET-D75LE40, ±40 ° with ET-D75LE6, 0 ° with ET-D75LE90, Up to a total of ±30 ° during simultaneous horizontal and vertical correction.				
	Horizontal/vertical, free 360-degree installation				
SDUN 1	BNC × 1: 3G/HD/SD-SDI input, Dual-link HD-SDI input (LINK-A), Dual-link 3D-SDI input (LINK-1), Quad-link 3G/HD-SDI input (LINK 1)				
	BNC x 1: 3G/HD/SD-SDI input, Dual-link HD-SDI input (LINK-B), Dual-link 3D-SDI input (LINK-2), Quad-link 3G/HD-SDI input (LINK 2)				
	BNC × 1: 3G/HD/SD-SDI input, Dual-link HD-SDI input (LINK-A), Dual-link 3D-SDI input (LINK-1), Quad-link 3G/HD-SDI input (LINK 3)				
	BNC x 1: 3G/HD/SD-SDI input, Dual-link HD-SDI input (LINK-B), Dual-link 3D-SDI input (LINK-2), Quad-link 3G/HD-SDI input (LINK 4)				
	BNC × 1: Frame-synchronizing timing signal				
· · · · · · · · · · · · · · · · · · ·	BNC × 1: Frame-synchronizing timing signal				
	D-sub 9-pin (female) × 1 for external control (RS-232C compliant)				
	D-sub 9-pin (male) × 1 for link control				
	M3 × 1 for wired remote control				
REMOTE 1 OUT	3 × 1 for link control (for wired remote control)				
REMOTE 2 IN	D-sub 9-pin (female) × 1 for external control (parallel)				
DIGITAL LINK/LAN	RJ-45 × 1 for network, DIGITAL LINK connection (HDBaseT™ compliant), 100Base-TX, compatible with Art-Net, PJLink™ (class 1), Deep Color, HDCP 2.2				
Expansion Slot	x 2 (SL0T 1, SL0T 2) (Compatible with optional Input Board/Terminal Board)				
rials	Molded plastic				
$N \times H \times D$)	$578 \times 270 \times 725 \text{ mm} (22^3/4^{'} \times 10^5/8^{''} \times 28^{17}/32^{''})$ (Not including legs or protruding parts) $578 \times 323.5 \times 740 \text{ mm} (22^3/4^{''} \times 12^{23}/32^{''} \times 29^{1}/8^{''})$ (Including legs at shortest position and protruding parts)				
	Approximately 49 kg (108 lbs.) (optional lens not included)				
se*2	46 dB				
se*2 vironment	46 dB Operating temperature: 0–45 °C (32–113 °F)* ⁹ , operating humidity: 10–80 % (no condensation)				
	Panel size Display method Pixels ilagonal) ner uniformity*2 Vertical (from center of screen) Horizontal (from center of screen) Horizontal (from center of screen) ection range ection range ection range ection range screen) ection range ilagonal) Ection range interplay interplay interplay interplay interpla				

*1 Refresh rate varies depending on vertical scanning frequency. *2 Measurement, measuring conditions, and method of notation all comply with ISO 21118 international standards. *3 Optional 3G-SDI Terminal Board (TY-TBN03G) is not compatible with this signal. *4 Geometric Adjustment and Upgrade Xit functions are not supported with simultaneous video signal input. *5 Only compatible with dot lock frequency of 27 MHz (pixel repetition signal). *6 Optical axis sinit is not supported on the ET-D75LE50. *7 When using Frame Sync in/O'Ut terminals, projector firmware must be updated to Version 2.0 or 1 date (scheduled February 2016). Contact your sales representative to more information. *8 Average value. May differ depending on the actual unit. *9 When operational mode is set to Mormal, operating temperature is from 0 * C(32 *F) to 45 *C(113 *F), not 4*C0 m (4,593 fth 13,780 ft) alway esa level. When operational mode is set to Eco or Long Life 1/2/3, operating temperature is from 0 * C(32 *F) to 45 *C(104 *F), when used with Smoke Cut Filter, operating temperature is from 0 * C(32 *F) to 45 *C(104 *F), when used with Smoke Cut Filter, operating temperature is from 0 * C(32 *F) to 45 *C(104 *F). Nume used with Smoke Cut Filter, operating temperature is from 0 * C(32 *F) to 45 *C(104 *F), when used with Smoke Cut Filter, the projector cannot be used in locations over 1,400 m (4,593 ft), Light source brightness may decrease depending on operating temperature is from 0 * C(32 *F) to 45 *C(104 *F), when used in locations over 1,400 m (4,593 ft), Light source brightness may decrease depending on operating temperature is from 0 * C(32 *F) to 45 *C(104 *F). When used in locations over 1,400 m (4,593 ft), Light source brightness may decrease depending on operating temperature is from 0 * C(32 *F) to 45 *C(104 *F). When used in locations over 1,400 m (4,593 ft), Light source brightness may decrease depending on operating temperature is from 0 * C(32 *F) to 45 *C(104 *F). When used in locations over 1,400 m (4,593 ft), Light sou





For more information about Panasonic projectors, please visit: Projector Global Website – panasonic.net/avc/projector Facebook – www.facebook.com/panasonicprojector YouTube – www.youtube.com/user/PanasonicProjector

Weights and dimensions shown are approximate. Specifications and appearance are subject to change without notice. Product availability differs depending on region and country. This product may be subject to export control regulations. DLP, DLP logo and DLP Medallion logo are trademarks or registered trademarks of Texas Instruments. The projection distances and throw ratios given in this leaflet are for use only as guidelines. For more detailed information, please consult the dealer from whore you are purchasing the product. The PL/Link trademark is application trademark is and the dealer from whore you are purchasing the product. The PL/Link trademark is ADM, the HDMI Logo, and High-Definition Multimedia Interface are trademarks or registered trademarks. HDMI, the HDMI Logo, and High-Definition Multimedia Interface are trademarks or registered trademarks owners. Projection images simulated. 36 USC 220506 © 2015 Panasonic Corporation. All rights reserved.

All information included here is valid as of November 2015.