TECHNICAL DATA SHEET -

INLITESHOW-MOUNT: INLITESHOW Wireless Accessory Mount Adapter

MODEL: INLITESHOW-MOUNT

The INLITESHOW-MOUNT is designed to attach the InLiteShow Wireless Presentation accessory to the SP-CEIL-UNIV projector mount. The simple design and clean look allows for an installation that can be completed in a matter of minutes.

Features:

- Attaches an INLITESHOW wireless presentation accessory to the SP-CEIL-UNIV ceiling mount.
- Thumb screws provided for a fast and easy installation.

Dimensions:

Weight:

.665 lb (.3 kg)

Shipping weight:

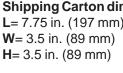
1 lb (.45 kg)

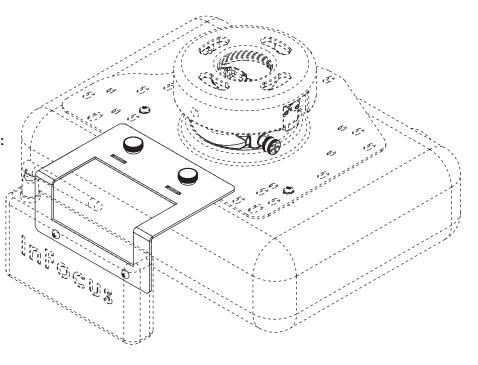
Maximum Load Capacity:

5 lb (2.28 kg)

Shipping Carton dimensions:

L= 7.75 in. (197 mm) **W**= 3.5 in. (89 mm)





ARCHITECTS SPECIFICATIONS

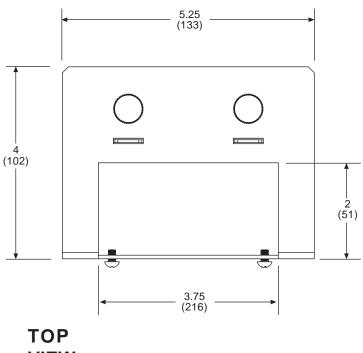
__ and shall be mounted where indicated on the plans. It shall be constructed of The monitor mount shall be an InFocus model_____ heavy gauge cold rolled steel, and finished with scratch resistant Black Fused Epoxy. Assembly and installation shall be done according to instructions provided by the manufacturer.

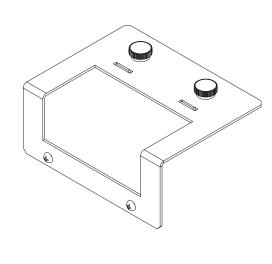
ISSUED: 01-31-08 SHEET NO: 120-9524-1

TECHNICAL DATA SHEET

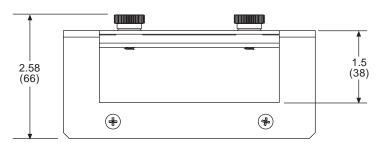
MODEL: INLITESHOW-MOUNT

ALL DIMENSION = INCH (MM)

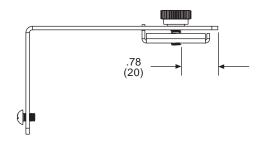




VIEW



FRONT VIEW



SIDE **VIEW**